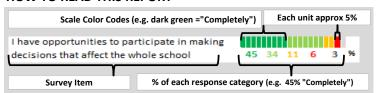
LITTLE VILLAGE

MY VOICE, MY SCHOOL Parent/Guardian Survey 2017 Report

HOW TO READ THIS REPORT



MEASURE SCORES

Scores are calculated by aggregating the response items in that measure, giving more weight to those reponse items that are harder to agree with.

 Because schools are compared to other schools in the district, performance may be labeled "weak" despite having a majority of positive responses to individual items.



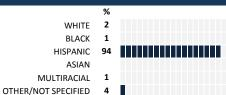
0-19 VERY WEAK

RESPONSE RATE

My School's Response Rate 46%

- Results not reported for schools with a response rate less than 30%.
- Response rate estimated by dividing the school's April 2016 enrollment by total number of children parents report having at the school.

SURVEYED PARENT RACE



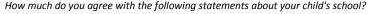
SCHOOL RECOMMENDATION

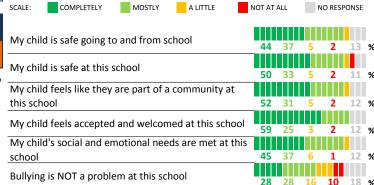
How likely are parents to recommend this school, on a scale of 1 to 10?

My School's Average Score

8.8

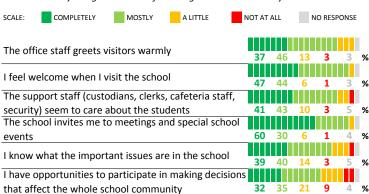
SCHOOL SAFETY





SCHOOL COMMUNITY

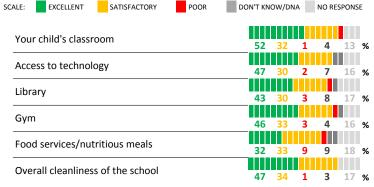
How much do you agree with the following statements about your child's $\$ school?



QUALITY OF FACILITIES

My School's Score	53 NEUTRAL
-------------------	------------

How would you rate the quality of the following facilities at your school?



PARENT-TEACHER PARTNERSHIP

My Sch	ool's Score	34	WEAK

How much do you agree with the following statements about your child's							
teacher?							
SCALE: COMPLETELY MOSTLY A LITTLE	NOT AT	ALL	N	IO RESF	ONSE		
The teacher(s) respects me							
The teacher(3) respects the	75	19	1	2	4	%	
The teacher(s) does his or her best to help my child							
learn	71	23	2	1	4	%	
The teacher(s) always has my child's best interest in							
mind	63	30	3	2	4	%	
I am comfortable sharing my concerns with this							
teacher(s)	65	24	5	4	4	%	
My child can learn a lot from this teacher(s)							
	66	26	4	2	3	%	
My child will be more successful as an adult because							
of this teacher(s)	63	27	4	2	5	%	
The teacher(s) let me know what they are working							
on in class	56	30	9	3	4	%	
The teacher(s) contacts me personally to discuss my							
child (strengths, weaknesses)	53	20	14	11	4	%	
The teacher(s) provides suggestions for how to							
support my child in school	56	28	8	6	3	%	

ADDITIONAL ITEMS

SCALE:	COMPLETELY	MOSTLY A LITT	LE NOT	AT ALL	NO RI	ESPONSE
I'm hapı	py with my child	's summer learning				
opportunities.				37	11 4	13 %
I feel like grading practices in this school are fair			fair 46	37	5 2	12 %
			40			12 %
The chil	dren at this sch	ool respect the schoo	ol staff	39	4 1	12 %
School ID -	609834	Network - ISP				

